### 2022-23 Texas Academic Performance Report (TAPR)



## Texas Education Agency 2022-23 STAAR Performance (TAPR) OAKWOOD TERRACE EL (220916106) - HURST-EULESS-BEDFORD ISD - TARRANT COUNTY

0/11/1/0000	(220710100)	HOROT EGEEGG BEB	TORD ISD - TARRAIT COON	
School Year State District Ca	African npus American Hispanic	American c White Indian Asia	Two or Pacific More n Islander Races	

## Texas Education Agency 2022-23 STAAR Performance (TAPR) OAKWOOD TERRACE EL (220916106) - HURST-EULESS-BEDFORD ISD - TARRANT COUNTY

## Texas Education Agency 2022-23 Bilingual Education/English as a Second Language (Current EB Students/EL) (TAPR) OAKWOOD TERRACE EL (220916106) - HURST-EULESS-BEDFORD ISD - TARRANT COUNTY

				Total	BE-Trans				ALP			
School				Bilingual	Early	<b>BE-Trans</b>	BE-Dual	BE-Dual	Bilingual	Total		
Year	State	District	Campus	Education	Exit	Late Exit	Two-Way	One-Way	(Exception)			

## Texas Education Agency 2022-23 STAAR Participation (TAPR) OAKWOOD TERRACE EL (220916106) - HURST-EULESS-BEDFORD ISD - TARRANT COUNTY

	State	District	Campus	African American	Hispanic	White	American Indian		Pacific Islander		Special Ed (Current)	Ed	Continu- ously Enrolled	ously	Econ Disadv	EB EL (Current & Monitored)
Not Included in Accountability: Other Exclusions	1%	0%	0%	0%	0%	0%	-	0%	*	*	0%	*	0%	0%	0%	0%
Not Tested	2%	1%	1%	0%	3%	0%	-	0%	*	*	0%	*	0%	3%	0%	0%
Absent	1%	1%	1%	0%	3%	0%	-	0%	*	*	0%	*	0%	3%	0%	0%
Other	0%	1%	0%	0%	0%	0%	-	0%	*	*	0%	*	0%	0%	0%	0%

<sup>\*</sup> Indicates results are masked due to small numbers to protect student confidentiality.

<sup>-</sup> Indicates there are no students in the group.

### Texas Education Agency 2022-23 Attendance, Graduation, and Dropout Rates (TAPR) OAKWOOD TERRACE EL (220916106) - HURST-EULESS-BEDFORD ISD - TARRANT COUNTY

UAN	.wood	ILKKA	JL LL (22	0910100) -	HUK31-L	ULLS	S-BEDFUR	- טכו ט	TAKKA	VI COO	INII		
	State	District	Campus	African American	Hispanic	White	American Indian		Pacific Islander	Two or More Races	Special Ed	Econ Disadv	EB/EL
Attendance Rate													
2021-22	92.2%	94.2%	94.6%	95.9%	94.3%	94.5%	-	95.9%	92.1%	92.6%			

## Texas Education Agency 2022-23 Attendance, Graduation, and Dropout Rates (TAPR) OAKWOOD TERRACE EL (220916106) - HURST-EULESS-BEDFORD ISD - TARRANT COUNTY

	State	District	Campus	African American	Hispanic	White	American Indian	Asian	Pacific Islander		Special Ed	Econ Disadv	EB/EL
Class of 2022	84.3%	88.0%	-	-	-	-	-	-	-	-	-	-	
Class of 2021	81.9%	86.2%	-	-	-	-	-	-	-	-	-	-	
RHSP/DAP/FHSP-E/FHS	SP-DLA	Gradua	ites (Long	gitudinal R	ate)								
Class of 2022	88.0%	88.0%	-	-	-	-	-	-	-	-	-	-	
Class of 2021	85.7%	86.3%	-	-	-	-	-	-	-	-	-	-	
RHSP/DAP Graduates (	(Annual	l Rate)											
2021-22	23.6%	-	-	-	-	-	-	-	-	-	-	-	
2020-21	43.8%	-	-	-	-	-	-	-	-	-	-	-	
FHSP-E Graduates (An	nual Ra	ite)											
2021-22	3.9%	0.0%	-	-	-	-	-	-	-	-	-	-	
2020-21	3.8%	0.1%	-	-	-	-	-	-	-	-	-	-	
FHSP-DLA Graduates (	Annual	Rate)											
2021-22	82.3%	86.2%	-	-	-	-	-	-	-	-	-	-	
2020-21	80.4%	84.3%	-	-	-	-	-	-	-	-	-	-	
RHSP/DAP/FHSP-E/FHS	SP-DLA	Gradua	ites (Anni	ual Rate)									
2021-22	86.0%	86.2%	-	-	-	-	-	-	-	-	-	-	
2020-21	84.1%	84.4%	-	-	-	-	-	-	-	-	-	-	

## Texas Education Agency 2022-23 Graduation Profile (TAPR) OAKWOOD TERRACE EL (220916106) - HURST-EULESS-BEDFORD ISD - TARRANT COUNTY

		Campus Count	Campus Percent	District Count	State Count
	Graduates€(2021-22 Annual Gradu	uates)			
Total Graduates		-	-	1,665	368,686
By Ethnicity:					
African American		-	-	331	45,227
Hispanic		-	-	516	191,125

### Texas Education Agency 2022-23 College, Career, and Military Readiness (CCMR) (TAPR) OAKWOOD TERRACE EL (220916106) - HURST-EULESS-BEDFORD ISD - TARRANT COUNTY

There is no data for this campus.

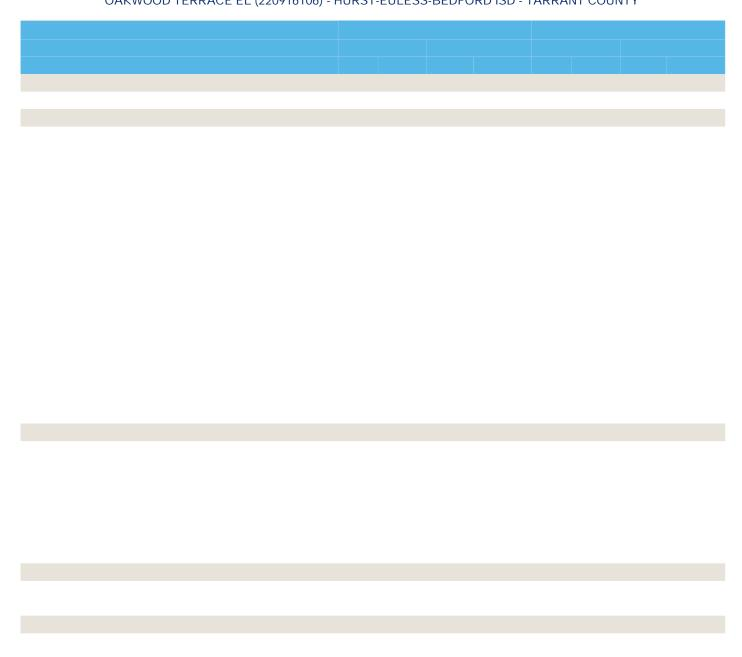
## Texas Education Agency 2022-23 CCMR-Related Indicators (TAPR) OAKWOOD TERRACE EL (220916106) - HURST-EULESS-BEDFORD ISD - TARRANT COUNTY

There is no data for this campus.

## Texas Education Agency 2022-23 Other Postsecondary Indicators (TAPR) OAKWOOD TERRACE EL (220916106) - HURST-EULESS-BEDFORD ISD - TARRANT COUNTY

There is no data for this campus.

# Texas Education Agency 2022-23 Student Information (TAPR) OAKWOOD TERRACE EL (220916106) - HURST-EULESS-BEDFORD ISD - TARRANT COUNTY



## Texas Education Agency 2022-23 Student Information (TAPR) OAKWOOD TERRACE EL (220916106) - HURST-EULESS-BEDFORD ISD - TARRANT COUNTY

		Membership			Enrollment			
	Car	npus			Car	npus		
Student Information	Count	Percent	District	State	Count	Percent	District	State
Students w/ Dyslexia	14	2.0%	5.3%	5.5%	14	1.9%	5.3%	5.5%
Foster Care	0	0.0%	0.1%	0.2%	0	0.0%	0.1%	0.2%
Homeless	30	4.2%	2.4%	1.3%	30	4.2%	2.4%	1.3%
Immigrant	51	7.2%	3.6%	2.2%	51	7.1%	3.6%	2.2%
Migrant	1	0.1%	0.0%	0.3%	1	0.1%	0.0%	0.3%
Title I	713	100.0%	47.3%	64.6%	718	100.0%	47.4%	64.6%
Military Connected	14	2.0%	4.4%	3.6%	14	1.9%	4.4%	3.6%
At-Risk	517	72.5%	51.6%	53.3%	522	72.7%	51.6%	53.3%


### Texas Education Agency 2022-23 Student Information (TAPR) OAKWOOD TERRACE EL (220916106) - HURST-EULESS-BEDFORD ISD - TARRANT COUNTY

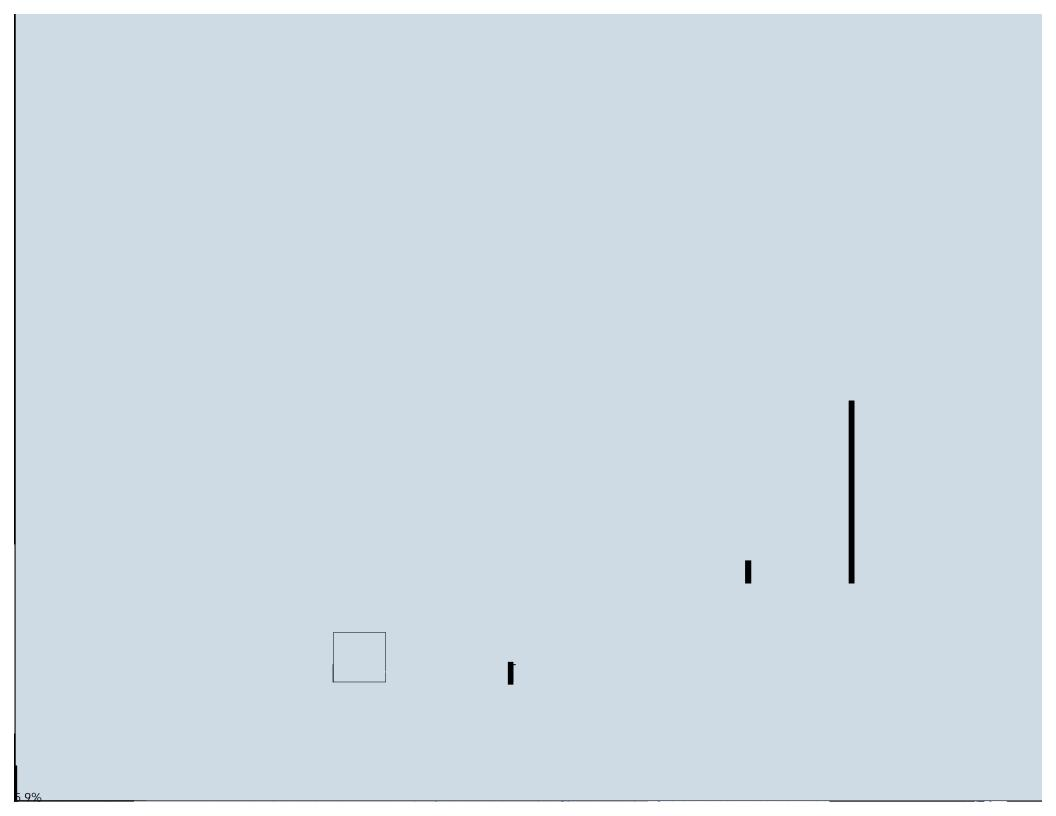
	Non-Special Education Rates			Special Education Rates			
Student Information	Campus	District	State	Campus	District	State	
Retention Rates by Grade:							
Kindergarten	4.7%	3.9%	1.5%	20.0%	5.5%	4.5%	
Grade 1	4.9%	3.1%	2.5%	0.0%	4.9%	3.6%	
Grade 2	0.0%	1.0%	1.6%	0.0%	2.2%	2.0%	
Grade 3	4.5%	0.7%	0.8%	0.0%	1.8%	0.9%	
Grade 4	2.7%	0.2%	0.5%	0.0%	0.0%	0.5%	
Grade 5	1.5%	0.5%	0.3%	0.0%	0.8%	0.4%	
Grade 6	0.0%	0.1%	0.3%	0.0%	0.4%	0.4%	
Grade 7	-	0.3%	0.4%	-	0.0%	0.5%	
Grade 8	-	0.5%	0.4%	-	1.0%	0.5%	
Grade 9	-	2.2%	8.7%	-	2.7%	12.6%	

Class Size Averages by Grade and Subject (Derived from teacher responsibility records):

Class Size Information	Campus	District	State			
Elementary:						
Kindergarten	16.7	19.8	18.7			
Grade 1	20.5	21.9	19.1			
Grade 2	19.1	21.6	19.1			
Grade 3	22.3	21.8	19.3			
Grade 4	19.2	21.2	19.4			
Grade 5	24.1	21.8	20.8			
Grade 6	24.9	24.3	19.2			
Secondary:						
English/Language Arts	-	16.1	16.2			
Foreign Languages	-	19.8	18.8			
Mathematics	-	18.6	17.5			
Science	-	19.8	18.5			
Social Studies	-	23.0	18.9			

### Texas Education Agency





### Texas Education Agency